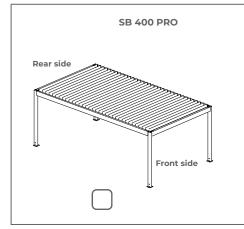


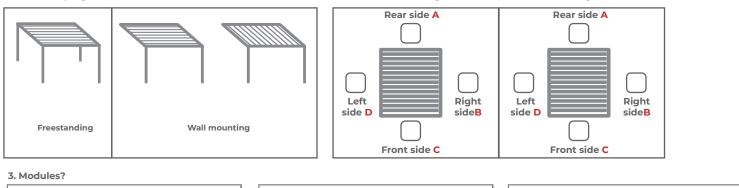
Order form Pergola SB 400 PRO

Order	number:
Order	number

1. Model SB 400 PRO

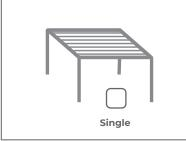


2. Variant of pergola

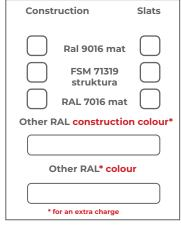


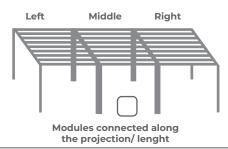
Wall mounting side

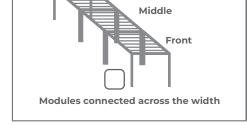








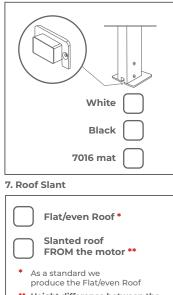




Rear

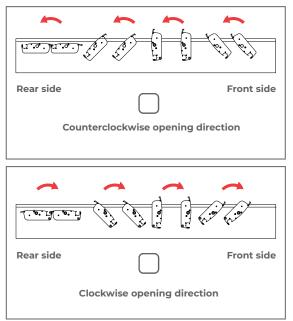
Drainage side

5. Drainage cover colours



Height difference between the ends of the roof blade is 15mm

6. Direction of slats opening



8. Feets

Enter the foot type in the corresponding white be

8. Feets:				dered (max. 4	ponding white F per form).	boxes,		NAL COLUMNS IT DRAINAGE) AT EXTRA COST
 OF WAT Drainage on the wider of the column at extra- 1 A 2 B 0 4 D 5 E 0 7 0 8 3 	3 0 0 0 0	* I SI	REAR SID			REAR SIDE		N OF ADDITIONAL b
I.p Width max 4000 mm 1 2 3 6	Projection/ Length max 7000 mm	Clear height max 2800 mm	Motor side left/right	Wall mounting side Left/ Right- Front/ Back	: Drainage side Left/ Right Front/ Back	Module: 1. Single 2. Left / Middle / Right 3. Front / Middle / Rear	Additional column Left/Right Front/Back	additional column placed symmetrically or the distance from the additional column ***
4 11. Type of electric control Somfy Tilt 24V motor Blade rotation 0-1200, Somfy unit control panel IO Louver, Sk IO remote control, NCLUDED IN THE PRICE OF THE LED Other electronic devices								
Delivery address: The Buyer declares the declarations man his order, has read Warranty Conditions, of Performance. For o systems and Informat cord systems are avail	de and accepted i and agrees to the technical and ope butdoor systems, the tion for the installati	n the Czech lang General Terms a rational documer e Declaration of Cr ion of safety featur om/dte-en	juage. He und nd Conditions, tation and De onformity for m	lerstands General cclaration notorized hain and	Remarks:			